

D25XB100

PRV: 1000 Volts lo: 25 Amperes

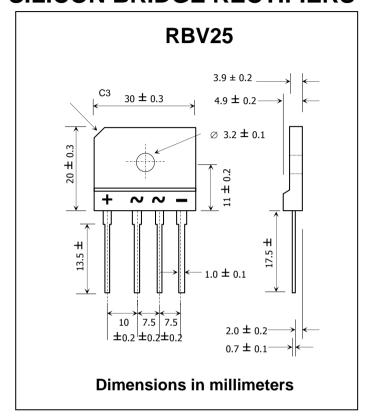
FEATURES:

- * High current capability
- * High surge current capability
- * High reliability
- * Low reverse current
- * Low forward voltage drop
- * Ideal for printed circuit board
- * Very good heat dissipation
- * Pb / RoHS Free

MECHANICAL DATA:

- Case : Reliable low cost construction utilizing molded plastic technique
- * Epoxy: UL94V-O rate flame retardant
- * Terminals : Plated lead solderable per MIL-STD-202, Method 208 guaranteed
- * Polarity: Polarity symbols marked on case
- * Mounting position : Any

SILICON BRIDGE RECTIFIERS



MAXIMUM RATINGS AND ELECTRICAL CHARACTERISTICS

Rating at 25 °C ambient temperature unless otherwise specified.

Single phase, half wave, 60 Hz, resistive or inductive load.

For capacitive load, derate current by 20%.

RATING	SYMBOL	VALUE	UNIT
Maximum Recurrent Peak Reverse Voltage	V_{RRM}	1000	V
Maximum RMS Voltage	V _{RMS}	700	V
Maximum DC Blocking Voltage	V _{DC}	1000	V
Maximum Average Forward Current	I _{F(AV)}	25 (With heatsink, Tc = 87°C)	_ A
50 Hz sine wave, R-load		3.5 (Without heatsink, Ta = 25°C)	
Peak Forward Surge Current, 50Hz sine wave	I _{FSM}	300	А
Non-repetitive 1 cycle peak value, Tj = 25 °C			
Current Squared Time at t < 8.3 ms.	l ² t	373	A ² S
Maximum Forward Voltage per Diode at IF = 12.5 A	V _F	1.1	V
Maximum DC Reverse Current Ta = 25 °C	I _R	10	μА
at Rated DC Blocking Voltage			
Operating Junction Temperature Range	T _J	- 55 to + 150	°C
Storage Temperature Range	T _{STG}	- 55 to + 150	°C

Page 1 of 2 Rev. 00 : February 21, 2017



RATING AND CHARACTERISTIC CURVES (D25XB100)

FIG.1 - DERATING CURVE FOR OUTPUT RECTIFIED CURRENT

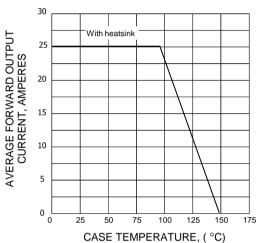


FIG.2 - MAXIMUM NON-REPETITIVE PEAK FORWARD SURGE CURRENT

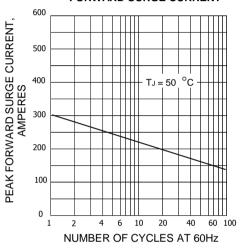


FIG.3 - TYPICAL FORWARD CHARACTERISTICS

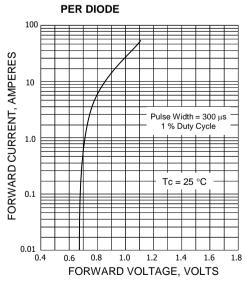
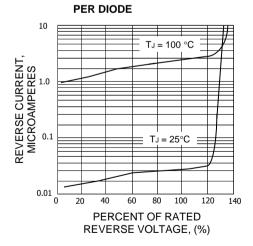


FIG.4 - TYPICAL REVERSE CHARACTERISTICS



Page 2 of 2 Rev. 00 : February 21, 2017